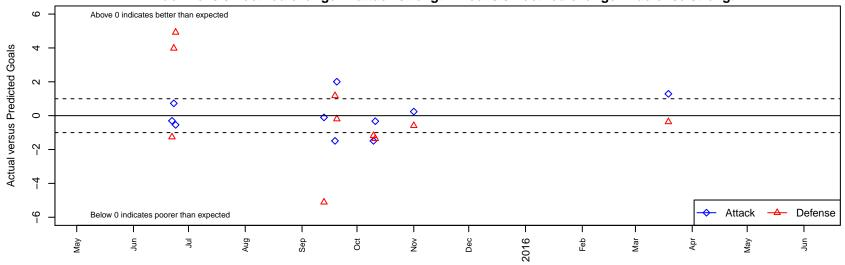
Alum Rock PAC Scorpions B00

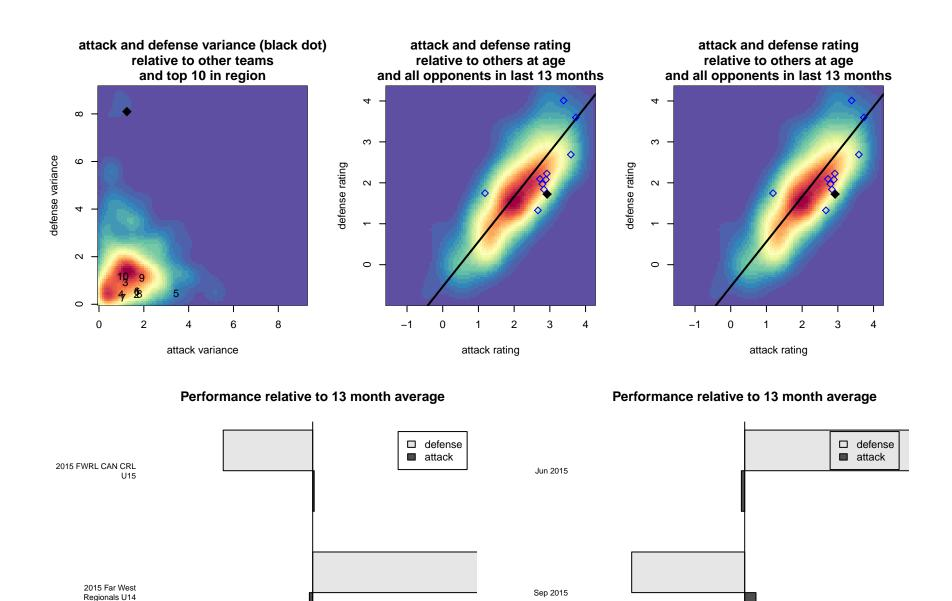
, CAN B00 total strength=1470 attack=18.62 defense=5.6 alt names used: Alum Rock Scorpions (CA-N) (SWC) ALUM ROCK YSL AR SCORPIONS Venues played: 2015 Far West Regionals U14 2015 FWRL CAN CRL U15

Alum Rock PAC Scorpions B00

Dots are actual minus expected GF (blue circles) and GA (red triangles).

Blue line is smoothed change in attack strength. Red is smoothed change in defense strength.

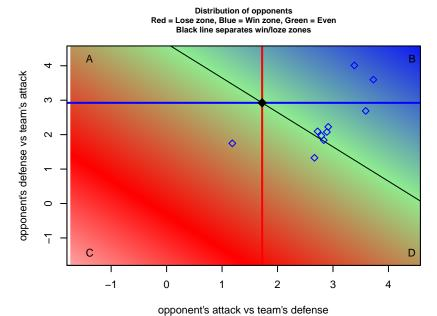




ī

average number of goals per game relative to expected

average number of goals per game relative to expected



olot. A=Neither has attack advantage, B=Opponent has both attack and defense advantage, C=Opponent has both attack and defense disadvantage, D=Both have

date	home		away		venue	pred.home	pred.away
2016-03-19	Alum Rock PAC Scorpions B00	4	Skills Development Pre-Academy B00	1	2015 FWRL CAN CRL U15	2.71	0.63
2015-11-01	La Morinda SC Navy B00	3	Alum Rock PAC Scorpions B00	2	2015 FWRL CAN CRL U15	2.41	1.76
2015–10–11	Santa Clara Sporting Green B00	6	Alum Rock PAC Scorpions B00	0	2015 FWRL CAN CRL U15	4.64	0.33
2015–10–10	Northbay YSL Timbers B00	4	Alum Rock PAC Scorpions B00	1	2015 FWRL CAN CRL U15	2.81	2.49
2015-09-20	Alum Rock PAC Scorpions B00	5	San Jose Earthquakes Pre-Academy B00	3	2015 FWRL CAN CRL U15	3.00	2.80
2015-09-19	Alum Rock PAC Scorpions B00	3	California 01 Northstars B00	1	2015 FWRL CAN CRL U15	4.49	2.17
2015-09-13	Ajax East Bay B00	8	Alum Rock PAC Scorpions B00	2	2015 FWRL CAN CRL U15	2.89	2.10
2015-06-24	West Coast FC B00	1	Alum Rock PAC Scorpions B00	0	2015 Far West Regionals U14	5.92	0.54
2015-06-23	Alum Rock PAC Scorpions B00	2	Tanque Verde SC 01 Blue B00	1	2015 Far West Regionals U14	1.27	4.98
2015-06-22	Alum Rock PAC Scorpions B00	2	Boise Nationals Madrid B00	4	2015 Far West Regionals U14	2.30	2.74